

Economic Snapshot

January – March 2024



Snapshot

This snapshot provides an overview of the current performance of the economy in the City of Whittlesea, as well as the support provided by Council's Economic Development Department.

The report highlights key trends, which can be used, to help guide Council's response and support available to the existing and future business community.

The data is reported each quarter and used to monitor how the local economy is performing.

The snapshot has two components

Business Support

(this data will be reviewed and updated on an annual basis)

- Business network
- Business size
- Business E-News
- Business Concierge
- Business types, commercial, industrial and home-based
- Percentage of enquiries by suburb

Investment and growth

- Investment Attraction
- Enquiries into suburbs



Business Support

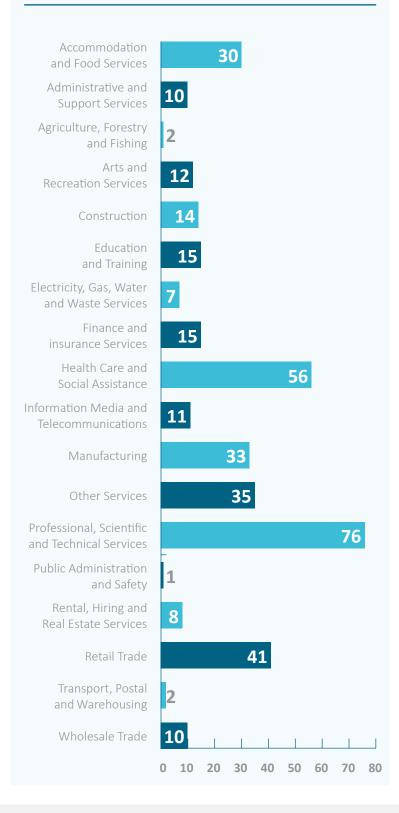
Business network

Number of members

378

Breakdown by industry sector

MEMBERS BY INDUSTRY



Business size

MEMBER BY NUMBER OF EMPLOYEES



Business e-News

Number of subscribers

2843
(average)

(avg over 3 months)

Click rate

Open rate

39.8%

Top-ranked eNews story:Announcement of
Business Awards Finalists


199 clicks

Business Concierge

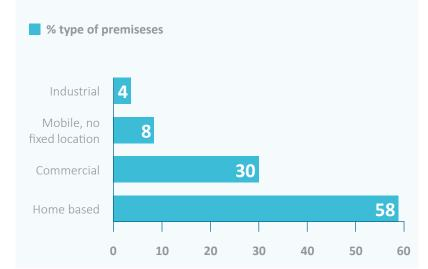
Number of enquiries handled

84

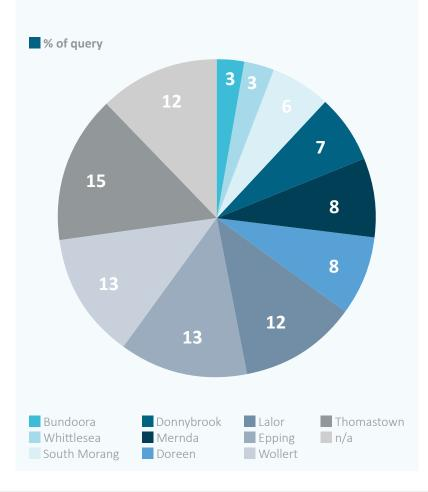
PERCENTAGE OF ENQUIRIES BY SECTOR



Business types, commercial, industrial and home-based

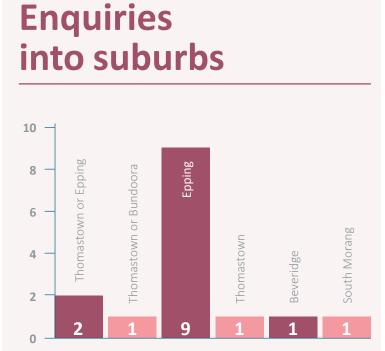


Percentage of enquiries by suburb

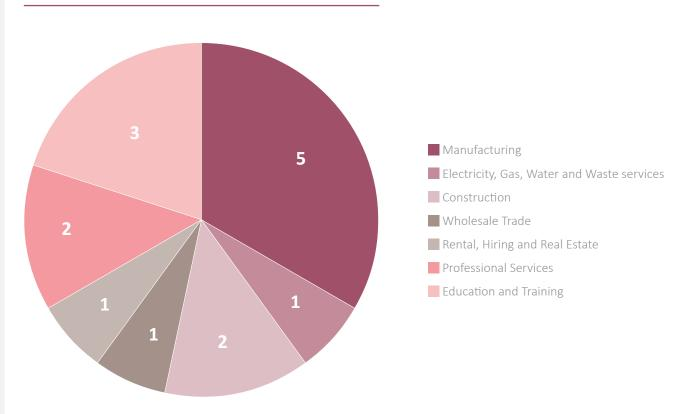


Investment and growth





Enquiries into sectors



Council Offices

25 Ferres Boulevard South Morang VIC 3752

Email: business@whittlesea.vic.gov.au

Website: whittlesea.vic.gov.au

Postal address

City of Whittlesea Locked Bag Bundoora MDC VIC 3083 **Phone:** 9217 2170

National Relay Service: 133 677

(ask for 9217 2170)

Connect with us in your preferred language:



Free telephone interpreter service

131 450

